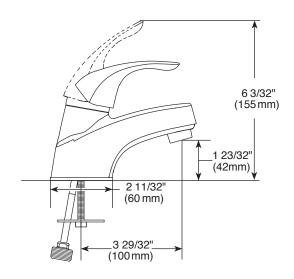
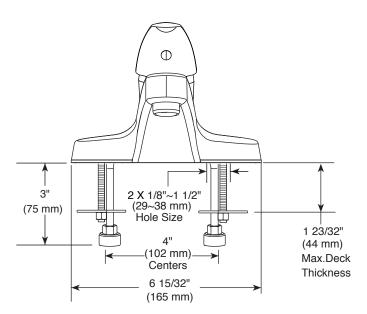
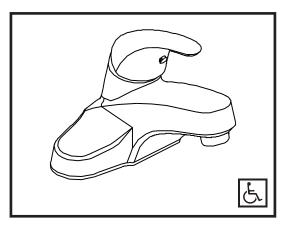


# P131LF







### LAVATORY FAUCET

Single handle, lever, centerset lavatory faucet

### **STANDARD SPECIFICATIONS:**

- Maximum flow rate 1.20 gpm @ 60 psi, 4.54 L/min @ 414 kPa
- Two or three hole mount
- Control mechanism is the rotating ball type with replaceable non-metallic seats
- Control handle returns to neutral position when valve is turned off
- 1/2"-14 NPSM threaded male inlet adapters

# WARRANTY

- Lifetime limited warranty on parts (other than electronic parts and batteries) and finishes; or for commercial users, for 5 years from the date of purchase.
- 5 year limited warranty on electronic parts (other than batteries); or for commercial users, for 1 year from the date of purchase. No warranty is provided on batteries.



# **COMPLIES WITH:**

ASME A112.18.1 / CSA B125.1

- Indicates compliance to
- EPA WaterSense<sup>®</sup>
- Verified compliant with 0.25% weighted average Pb content regulations.