

PINSTRIPE_{TM}

Features

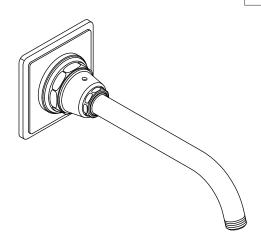
- Brass construction
- 1/2" 14 NPT connection

SHOWER ARM WITH FLANGE K-13136

ADA

Codes/Standards Applicable Specified model meets or exceeds the following:

ASME A112.18.1/CSA B125.1



Colors/Finishes

- CP: Polished Chrome
- Other: Refer to Price Book for additional colors/finishes

Specified Model

Model	Description	Color/Finish	
K-13136	Shower arm with flange	□ CP	□ Other ——

Product Specification

Shower arm shall be of brass pipe construction. Product shall have 1/2''-14 NPT thread at both ends. Product shall have a wall-mount flange. Shower arm shall be Kohler Model K-13136-____.

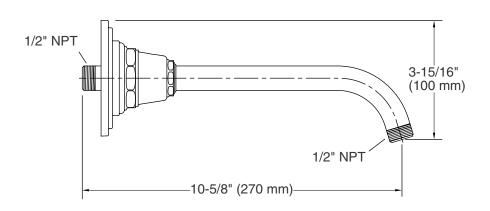
PINSTRIPE_{TM}

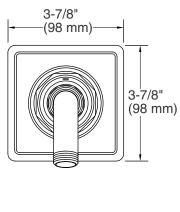
Technical Information

Mexico faucets and fittings have an **M** after the first sequence of numbers (such as K-12345**M**). Applicable product: Shower arm with flange K-13136

Installation Notes

Install this product according to the installation guide.





Product Diagram

