

### JETTA SHOWER BASES

## **CARTER**

(SB--6030)

60" x 30" x 3"

#### **END DRAIN**

Carter integrates seamlessly into most bathroom design styles with its clean, smooth lines and molded tile flange.

#### **FEATURES**

- High-gloss, high-impact, UV-resistant acrylic that does not dull or fade
- Molded tile flange
- Available in left drain and right drain configurations
- · Modern end drain with acrylic cover
- Low 3" threshold for easy entry
- 10-year limited factory warranty

#### **COLOR**


White



#### CONFIGURATION



ALCOVE, RIGHT DRAIN SB--6030R-WT-A



ALCOVE, LEFT DRAIN SB--6030L-WT-A

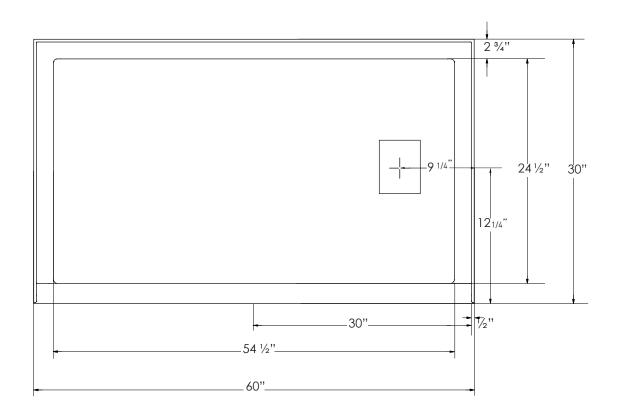


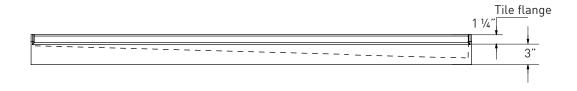


# CARTER

60" x 30" x 3"

SB--6030





#### SHIPPING WEIGHT 58lbs.

Installation: Measure shower base prior to installation. For best results, Jetta Corporation recommends 1"-3" of mortar bedding under the tub base for maximum support. Dimensional variance on drawings may be +/-1/2 inch and are subject to change without notice.



JETTACORP.COM

© 2020 Jetta Corporation. All rights reserved. Specifications are subject to change without notice. REV 10/2020