

JETTA SHOWER BASES

SULLIVAN 59" x 32" x 26"

(SBR-6032)

Sullivan integrates seamlessly into most bathroom design styles with its clean, smooth lines and molded tile flange.
Maximize comfort with a low entry threshold and molded interior seat.

FEATURES

- High-gloss, high-impact, UV-resistant acrylic that does not dull or fade
- Molded tile flange
- Seat available in both left hand and right hand configurations
- Fits standard 60"x32" retrofit
- Low 3" threshold for easy entry
- 10-year limited factory warranty

DRAIN POSITIONS

• LEFT DRAIN SBR-6032L-WT-AS

• RIGHT DRAIN SBR-6032R-WT-AS

COLOR

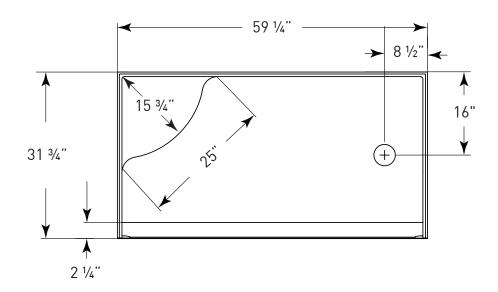
White

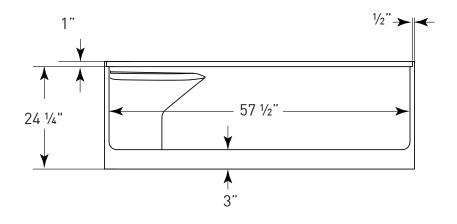


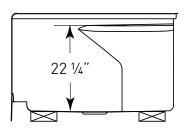
SULLIVAN

59" x 32" x 26"

SBR-6032







$\begin{array}{c} \textbf{DROP-IN / CUT-OUT DIMENSIONS} \\ \textbf{N/A} \end{array}$

SHIPPING WEIGHT 119 lbs.

Installation: Measure shower base prior to installation. For best results, Jetta Corporation recommends 1"-3" of mortar bedding under the tub base for maximum support. Dimensional variance on drawings may be +/-1/2 inch and are subject to change without notice.



JETTACORP.COM

© 2018 Jetta Corporation. All rights reserved. Specifications are subject to change without notice. REV 03/2018