

VITREOUS CHINA TOILET

HE-20-017

## LOGAN SQUARE™ 1.28 Elongated Toilet

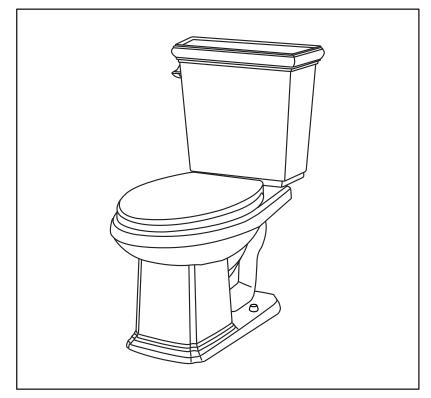
10" Rough-in

## **Features:**

- 1.28 gpf/4.8 Lpf high efficiency toilet
- Elongated bowl
- 3" flush valve
- Dual-fed siphon jet
- Fluidmaster® fill valve
- 2" fully glazed trapway
- 10" rough-in tank
- White only
- Toilet seat not included

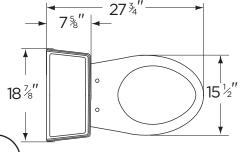
## **Dimensions:**

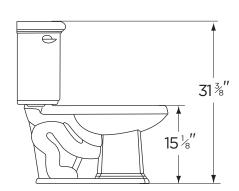
Height31 3/8"  Width
Depth27 <sup>3</sup> / <sub>4</sub> "
Rough-in10"
Water Surface from Rim5 7/8"
Trapway2"
Water Surface10 $\frac{1}{8}$ " x 7 $\frac{1}{8}$ "
Water Seal21/2"
Shipping Weight83 lbs



**Specifications:** *Bowl*—#HE-21-532 Elongated Seat not included

*Tank*—#HE-28-535





THIS FIXTURE QUALIFIES
ACCORDING TO ASME TEST
PROCEDURES AS A HIGH
EFFICIENCY WATER CLOSET
WITH AN AVERAGE CONSUMPTION
OF 1.28 gpf (4.8 Lpf) OR LESS.

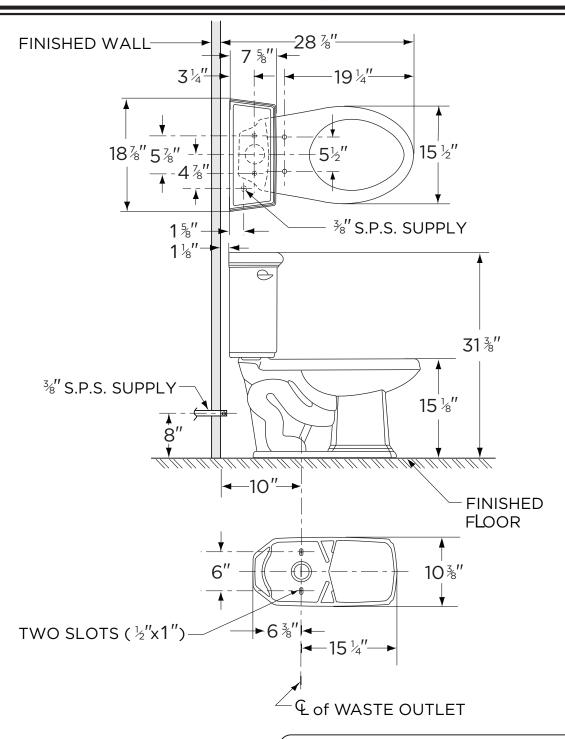
HIGH EFFICIENCY TOILET

www.gerberonline.com

Job Name	
Date	
Model Specified	
Quantity	
Customer	
Contractor	
Architect/engineer	

1.28 gpf (4.8 Lpf) Logan Square<sup>™</sup> 1.28 Toilet HE-20-017 Elongated, 10" Rough-in

(Bowl HE-21-532 with Tank HE-28-535)



## IMPORTANT:

Dimensions of fixtures are nominal and may vary within the range of tolerances established by ASME Standard A 112.19.2.

THIS FIXTURE QUALIFIES ACCORDING TO ASME TEST PROCEDURES AS A HIGH EFFICIENCY WATER CLOSET WITH AN AVERAGE CONSUMPTION OF 1.28 gpf (4.8 Lpf) OR LESS.

NOTES:

All dimensions are in inches.

Illustrations may not be drawn to scale.

VITREOUS CHINA TOILET 02/12